



# Your first step to carefree outdoor living Year-round sunshine. Warm winter nights and cool

summer breezes. A temperate outdoor climate extends the space you live in and the place you love. Southern California Outdoor Living; with Angelus Pavers & Walls,



# Angelus Paving Stones & Decorative Walls

1. Natural Paving Stones	
2. Traditional Paving Stones	
3. Heritage Paving Stones	
4. Geometric Paving Stones	
5. Environmental Paving Stones 41	
6. Decorative Walls 51	
7. Colors	

Front Cover: 50/50 field mix of Cream-Brown-Charcoal and Gray-Moss-Charcoal Castle Cobble I and II (distressed) in a random ashlar pattern. Steps and pool coping are solid Charcoal Bullnose.

Inside Front Cover: Sand-Stone-Mocha Castle Cobble I & II (tumbled) installed in a random ashlar pattern.







**Traditional Paving Stones** 



**Heritage Paving Stones** 







**Environmental Paving Stones** 



**Decorative Walls** 



Above: Gray-Charcoal Slate Stone Combo and Gray-Charcoal Slate Stone Circle installed in an ashlar pattern and circle pattern. Right: Gray-Moss-Charcoal Heartland Paver installed in an ashlar pattern.





# SLATE STONE

This attractive paving stone — with its relatively smooth surface, geological banding, slightly rounded edge, refined grain and textured top — is reminiscent of the look and feel of a natural-cut flagstone. Slate Stone is a superb selection for driveways, walkways, patios and outdoor rooms.

### **Stocked Colors:**

Cream-Brown-Charcoal • Cream-TerraCotta-Brown • Gray-Charcoal • Gray-Moss-Charcoal • Sand-Stone-Mocha • Tuscan





Above: Sand-Stone-Mocha Slate Stone installed in a random ashlar pattern.



**Left:** Sand-Stone-Mocha Slate Stone installed in a random ashlar pattern. Pool coping is Sand-Stone-Mocha Estate Cobble II (tumbled). **Above:** Sand-Stone-Mocha Slate Stone installed in a random ashlar pattern.



# **ESTATE COBBLE | & ||**

This four stone combination is a tumbled stone that can be laid in an Ashlar pattern. Estate Cobble's wavy textured top, tumbled finish and larger size creates a beautiful and natural look. Its weathered surface and casual informality creates a quiet sophistication and is the perfect enhancement for your outdoor space.

### Stocked Colors:

Cream-Brown-Charcoal • Cream-TerraCotta-Brown • Gray-Charcoal • Gray-Moss-Charcoal • Sand-Stone-Mocha • Tuscan



### Estate Cobble I (tumbled)

3 Stone Package 4.70" x 9.40", 9.40" x 9.40", 14.20" x 9.40"



### Estate Cobble II (tumbled)

14.20" x 14.20"



Above: Gray-Moss-Charcoal Estate Cobble I & II (tumbled) installed in a random ashlar pattern.



Left: Gray-Moss-Charcoal Estate Cobble I & II (tumbled) installed in a random ashlar pattern. Above: 50/50 field mix of Cream-TerraCotta-Brown and Tuscan Estate Cobble I & II (distressed) installed in a random ashlar pattern. The border is Sand-Stone-Mocha Estate Cobble II (distressed).



# PAVILION I & II

Warm textures, unique colors and large paving stones are the hallmark of the new Pavilion Stone. The rich surface of the Pavilion has the appearance of a large natural flagstone with all the benefits of high-strength manufactured concrete. Available in all new colors ranging from a color reminiscent of natural Bluestone to rich earth tones, the Pavilion is designed to enhance your outdoor living space. Ideal for entryways, walkways, backyard patios, pool decks and outdoor entertainment areas.

**Note:** due to its large format, this paver is not intended for vehicular use.

### Stocked Colors:

Adobe-Copper-Mocha • Dark Gray-Copper-Charcoal • Dark Gray-Pewter-Charcoal • Sand-Copper-Stone





Left: Adobe-Copper-Mocha Pavilion I & II installed in a random ashlar pattern. Border is Sand-Stone-Mocha Slate Stone 6x9 installed in a soldier course. Above: Adobe-Copper-Mocha Pavilion I & II installed in a random ashlar pattern. Border is Mocha Slate Stone 6x9 installed in a soldier course.



# **HEARTLAND PAVER**

Heartland Paver's single overall shape features four joint patterns to create the appearance of thirteen different sizes of natural-cut stone. The paver's textured top, wide joints and non-chamfered edges produce a variety of intricate designs. Their smooth, natural look adds depth and beauty to any outdoor space and they are durable and easy to install.

*Note:* Polymeric sand is required to ensure long-term performance of the pavement.

### Stocked Colors:

Cream-Brown-Charcoal • Cream-TerraCotta-Brown • Gray-Charcoal • Gray-Moss-Charcoal • Sand-Stone-Mocha • Tuscan





Above: Cream-Brown-Charcoal Heartland Paver installed in a random ashlar pattern. Step is solid Mocha Bullnose coping. The border and edger is solid mocha Slate Stone 'B' 6x9 (distressed). The edger was field-split to achieve the top texture.



Left and Above: Gray-Moss-Charcoal Heartland Paver installed in a random ashlar pattern. Border is Gray-Charcoal 6x12 installed in a soldier course.



# **SLATON™ RANDOM**

The Slaton™ Random paving stone evokes the feel of natural flagstone in a high quality, low maintenance concrete paver. With its irregular outline and warmly textured top, the Slaton is ideal for patios, walkways and driveways where a natural stone appearance is desired.

*Note:* Polymeric sand is required to ensure long-term performance of the pavement.

### Stocked Colors:

Cream-Brown-Charcoal • Cream-TerraCotta-Brown • Gray-Charcoal • Gray-Moss-Charcoal • Sand-Stone-Mocha • Tuscan





**Above:** Cream-TerraCotta-Brown Slaton™ Random Pavers installed in a random ashlar pattern. The edge was installed without cutting to maintain the natural flagstone appearance.



**Left and Above:** Gray-Moss-Charcoal Slaton™ Random Pavers installed in a random ashlar pattern. The border/step is solid Charcoal Bullnose.



# CASTLE COBBLE | & ||

Castle Cobble's shape accommodates installation in a random ashlar pattern and its texture mimics the surface quality of natural cobblestone with its softened edge. The visible charm of Castle Cobble adds rustic beauty, depth and character for all residential, commercial or institutional projects.

### **Stocked Colors:**

Cream-Brown-Charcoal • Cream-TerraCotta-Brown • Gray-Charcoal • Gray-Moss-Charcoal • Sand-Stone-Mocha • Tuscan



### Castle Cobble I (distressed)

3 Stone Package 2.90" x 5.90", 5.90" x 5.90", 8.90" x 5.90"



Castle Cobble II (distressed) 8.90" x 8.90"



**Above:** 50/50 field-mix of Gray-Moss-Charcoal and Cream-Brown-Charcoal Castle Cobble I & II (distressed) installed in a random ashlar pattern. Pool coping and steps are solid Charcoal Bullnose (tumbled). The planter is Cream-Brown-Charcoal Rustic Wall Stone.



**Left:** Sand-Stone-Mocha Castle Cobble I & II (tumbled) installed in a random ashlar pattern. The turf-set pavers in the foreground were installed in thin-set to achieve the open grid appearance. **Above:** Sand-Stone-Mocha Castle Cobble I & II (distressed) installed in a random ashlar pattern. Border is Sand-Stone-Mocha Castle Cobble I installed in a random runner pattern.



Above and Right: Dark Gray-Pewter-Charcoal Aqualina Pavers installed in a random runner pattern.





## **COURTYARD STONE**

Available in both a standard and a tumbled texture, Courtyard Stone has the classic, indispensable look that offers a timeless appearance. Tumbled, it can add the depth and warmth reminiscent of a timeworn, cobbled pavement while the standard texture is classic and clean. Courtyard Stone accommodates any architectural style and is an appealing paving stone in both large and small spaces.

### Stocked Colors:

Cream-Brown-Charcoal • Cream-TerraCotta-Brown • Gray-Charcoal • Gray-Moss-Charcoal • Sand-Stone-Mocha • Tuscan

\* Available in standard and tumbled textures





Above: Gray-Charcoal Courtyard Stone installed in a random ashlar pattern.



**Left:** Tuscan Courtyard Stone (tumbled) installed in a random ashlar pattern. The pool coping is Tuscan Castle Cobble II (tumbled). **Above:** Sand-Stone-Mocha Courtyard Stone installed in an ashlar pattern with a solid Mocha Holland border. The planter wall and fire pit are Stonewall<sup>®</sup> II in Sand-Stone-Mocha.



# HOLLAND

This rectangular, brick-sized stone, with its traditional flat top and defined, chamfered edges is available in standard or tumbled texture. Holland's utilitarian shape, straight lines and wide choice of colors creates unlimited design possibilities. One of the original paver shapes; Holland's classic, timeless look accentuates any outdoor living space.

### Stocked Colors:

Brown • Charcoal • Cream • Gray
Mocha • Moss • Red • Stone • TerraCotta
Cream-Brown-Charcoal • CreamTerraCotta-Brown • Gray-Charcoal
Gray-Moss-Charcoal • Red-Brown-Charcoal
Sand-Stone-Mocha • Tuscan



**Holland** 3.93" x 7.87"





Opposite Left: Gray-Moss-Charcoal Holland installed in a herringbone pattern. Note: This stone was manufactured at 80mm due to site conditions and anticipated traffic loads. Above Left: Gray-Charcoal Holland installed in a 45° herringbone pattern. Note: This stone was manufactured at 80mm due to site conditions and anticipated traffic loads. Above Right: Red-Brown Holland installed in a herringbone pattern.

<sup>\*</sup> Available in standard and tumbled textures

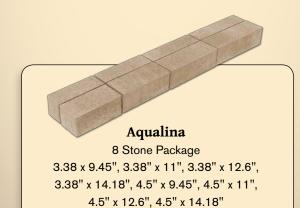


# AQUALINA

The clean lines of the Aqualina paver are a welcome addition to the Angelus Paving Stones' product line. Two different widths and four different lengths combine to create a modular look that adds depth and elegance to the hardscape. This paver is 100mm, traffic rated and can be machine laid for maximum installation efficiency. The Aqualina will lend a modern, linear appearance to parking lots, building entryways and commercial plazas.

Stocked Colors:

Dark Gray-Pewter-Charcoal





Above: Dark Gray-Pewter-Charcoal Aqualina Pavers installed in a random runner pattern.



Left and Above: Dark Gray-Pewter-Charcoal Aqualina Pavers installed in a random runner pattern.



# PASEO I & II

The all new Paseo Paver is perfect for entryways, walkways, backyard patios, pool decks and outdoor entertainment areas. Paseo paving stone's larger footprint, smooth, flat surface and clean lines are designed to transform your backyard paradise. Combine the Paseo I and II for an intricate ashlar pattern, or for a very large look use the 24"x24" Paseo II by itself.

*Note:* due to its large format, this paver is not intended for vehicular use.

### Stocked Colors:

Gray • Adobe-Copper-Mocha • Dark Gray-Copper-Charcoal • Dark Gray-Pewter-Charcoal • Sand-Copper-Stone





Above: Adobe-Copper-Mocha Paseo I & II installed in a random ashlar pattern. Border stone is solid Mocha Holland in a soldier course.



**Left:** Adobe-Copper-Mocha Paseo I & II installed in a random ashlar pattern. Border is Paseo I installed in a random runner pattern. **Above:** Dark Gray-Copper-Charcoal Paseo I & II installed in random ashlar pattern.



Above: Tuscan Antique Cobble I and II installed in a combination herringbone pattern. Border is Tuscan Antique Cobble I installed in a soldier course. Right: Gray-Charcoal Antique Cobble I & II installed in an "I" pattern.





# ANTIQUE COBBLE I & II

This popular, medium-sized paver is an all-purpose paving stone. Its soft, rounded chamfer "bread loaf" top surface is a respectful replica of old-world cobblestones. Both standard and tumbled textures are exceptional choices for entryways, driveways, patios and pools.

### Stocked Colors:

Brown • Charcoal • Cream • Gray
Mocha • Moss • Red • Stone • TerraCotta
Cream-Brown-Charcoal • CreamTerraCotta-Brown • Gray-Charcoal
Gray-Moss-Charcoal • Red-Brown-Charcoal
Sand-Stone-Mocha • Tuscan

- \* Available in standard and tumbled textures
- \* Antique Cobble II is available in blended colors only



Antique Cobble I 5.51" x 8.26"



Antique Cobble II 5.51" x 5.51"



Antique Cobble Circle
Up to 11.25' diameter



Above: Tuscan Antique Cobble I & II installed in a combination herringbone pattern. Border is Tuscan Antique Cobble I installed in a soldier course.




Left: Sand-Stone-Mocha Antique Cobble I & II installed in an "I" pattern. Border is Sand-Stone-Mocha Antique Cobble I installed in a soldier course.

Above: Gray-Charcoal Antique Cobble I & II installed in a combination herringbone pattern.



Above: Cream-TerraCotta-Brown Symetry and solid Cream 6x6 installed in a Venetian parquet pattern. Border is solid Cream Holland. Right: Cream-TerraCotta-Brown Symetry and Cream 6x6 installed in a Venetian parquet pattern.





# **BISHOPS HAT**

This five-sided paver's heritage recalls
Italian stones in the shape of a Bishop's
mitre. Bishops Hat's unique shape creates
large-scale parquets when used with an
8" x 8" square paver and its clean lines
and strong angles can be used to create
stunning arrangements that add style and
grace to any project.

### **Stocked Colors:**

Cream-TerraCotta-Brown Cream-Brown-Charcoal • Gray-Charcoal Sand-Stone-Mocha



**Bishops Hat** 9.36" x 11.14"



Above: 50/50 field mix of Cream-TerraCotta-Brown and Cream-Brown-Charcoal Bishops Hat and solid Cream 8x8 installed in a Venetian parquet pattern. Border is solid Brown Holland stone installed in a soldier course.



**Left:** Cream-TerraCotta-Brown Bishops Hat and solid Cream 8 x 8 installed in a Venetian parquet pattern. **Above:** Cream-TerraCotta-Brown Bishops Hat and solid TerraCotta 8x8 installed in a Venetian parquet pattern. Border is solid TerraCotta Antique Cobble I in a soldier course.



### **SYMETRY®**

Symetry's® unique shape accommodates a wide range of installed patterns making it a distinguished and versatile paver.

Symetry® can be installed by itself or with 6" x 6" squares creating dozens of possible layout combinations from classical patterns, intricate and ornate patterns, or simple and balanced patterns.

### Stocked Colors:

Cream-Brown-Charcoal • Cream-TerraCotta-Brown • Gray-Charcoal Sand-Stone-Mocha • Red-Brown-Charcoal



**Symetry**® 6.15" x 11.96"




Above: 50/50 field mix of Cream-TerraCotta-Brown and Cream-Brown-Charcoal Symetry and solid Cream 6x6 installed in a Venetian parquet pattern. Border is solid Brown Holland stone in a soldier course.



**Left:** 50/50 field mix of Cream-TerraCotta-Brown and Cream-Brown-Charcoal Symetry and solid Cream 6x6 installed in a Venetian parquet pattern.

Pool coping is solid Cream Bullnose coping. Border is solid Brown Holland stone in a soldier course. **Above:** Cream-TerraCotta-Brown Symetry and solid Cream 6x6 installed in a Venetian parquet pattern. Border is solid Cream Holland stone in a soldier course.



Above: Solid Mocha Permeable Holland Pavers installed in a herringbone pattern. The border-banding detail is solid Charcoal Permeable Holland installed in a soldier course. Right: Gray-Moss-Charcoal Permeable Holland machinelaid in a herringbone pattern.





# SF RIMA™

SF Rima™ is a permeable paving stone that allows stormwater to percolate back into the ground rather than run off the surface. This infiltration can regenerate valuable groundwater tables, control erosion and improve stormwater runoff quality. It also reduces the amount of runoff flowing into stormwater systems. SF Rima™ pavements are eligible for LEED credits under the U.S. and Canadian Green Building Council guidelines.

**Stocked Color:** Gray



**SF Rima**<sup>™</sup> 8.20" x 8.20" x 80mm



**Above:** Solid Gray SF Rima™ installed in a stack bond pattern. Sand-Stone-Mocha SF Rima™ installed in a stack bond pattern.




**Left and Above:** Sand-Stone-Mocha SF Rima™ installed in a stack bond pattern.



# TURFSTONE

Turfstone's grid pattern allows grass to grow while protecting the root system from compaction by vehicular traffic. It is ideal for greenbelts that require occasional vehicle use such as overflow parking and fire access lanes. Turfstone pavements with established grass reduces stormwater runoff and lowers the reflected temperatures associated with impenetrable surfaces.

**Stocked Color:**Gray



**Turfstone** 15.60" x 23.50" x 80mm



**Left:** The grass has completely grown over the Turfstone to create a surface strong enough for vehicular use. **Above:** This Gray Turfstone is filled with artificial turf for a greenbelt appearance where reduced maintenance and water use is desired.



**Detail (above):** Full grass growth has covered the Turfstone creating a strong surface for vehicles while protecting the grass roots.



# PERMEABLE AQUALINA

The new permeable Aqualina paver offers the same contemporary lines of the standard Aqualina paver, with the added benefit of permeability. This paver is 100mm, traffic rated and can be machine laid for maximum installation efficiency. The Permeable Aqualina is perfect for parking lots and traffic areas where reduced stormwater runoff is desired. The 3/8" gap in between the stones allow excellent permeability while meeting ADA requirements.

Stocked Color:

Dark Gray-Pewter-Charcoal





Above: Dark Gray-Pewter-Charcoal Permeable Aqualina installed in a random runner pattern.



**Left:** Dark Gray-Pewter-Charcoal Permeable Aqualina installed in a random runner pattern. **Above:** Dark Gray-Pewter-Charcoal Permeable Aqualina installed in a random runner pattern. Permeable pavers are installed over open-graded base and with rock chips in the paver joints instead of sand to allow water to flow into the base underneath the pavers.



## PERMEABLE HOLLAND

Permeable Holland mimics the popular shape of Angelus' Holland paving stone and is available in either a standard or tumbled texture. This paving stone combines the versatility of a traditional paver with the sustainable design benefits of a permeable paving system. Permeable Holland is ADA compliant and can withstand runoff from any rainstorm.

**Stocked Color:**Gray-Moss-Charcoal




Permeable Holland 3.93" x 7.87" x 80mm



Above: Sand-Stone-Mocha Permeable Holland installed in a herringbone pattern.



**Left and Above:** Gray-Charcoal Permeable Holland Pavers installed in a herringbone pattern. The border is solid Charcoal Permeable Holland installed in a soldier course.



Above: Fire pit and walls are Gray-Moss-Charcoal Stonewall II. The pavers are Gray-Moss-Charcoal Slaton Random in an ashlar pattern. Edge is solid Charcoal Bullnose coping. Right: Cream-Brown-Charcoal Stonewall® II seating wall.





# **RUSTIC WALL STONE**

For decorative, free-standing walls, Rustic Wall Stone's tumbled texture and natural stone appearance creates unlimited possibilities for seating walls, barbecue enclosures, bar tables, steps, columns, water features, garden walls, lawn edgers and more. Its uniform shape makes installation manageable and maintenance is essentially unnecessary.

### Stocked Colors:

Cream-Brown-Charcoal • Gray-Moss-Charcoal • Sand-Stone-Mocha • Tuscan



Rustic Wall Stone (tumbled) 8" x 4" x 12"



Above: Gray-Moss-Charcoal Rustic Wall planter wall. Pavers are Gray-Charcoal Courtyard combo pavers installed in a random ashlar pattern.



**Left:** Tuscan Rustic Wall fireplace and seating wall with a 50/50 blend of Sand-Stone-Mocha and Tuscan Courtyard Stone pavers in an ashlar pattern. Fireplace uses field-split Courtyard Stone Pavers and field-split Rustic Wall elements. **Above:** Gray-Moss-Charcoal Rustic Wall Stone BBQ.



# TANGO™ PROJECT BLOCK

The new Tango™ Project Block is the latest addition to the Angelus Decorative Wall product line. The innovative design makes for an extremely versatile, easy to install wall block. Freestanding walls up to 2', battered retaining walls up to 2', vertical retaining walls up to 1'4" (excluding cap course), planters up to 1'4" (excluding cap course), columns up to 3' and edgers are all easily achieved with a minimum of cutting, assuring a quick and easy installation. The split-one-side-one-end design means corners and columns are no problem. And the unique angled tail adds the stability and a secure fit of a dovetailed joint when used in freestanding wall applications.

### Stocked Colors:

Cream-Brown-Charcoal • Gray-Moss-Charcoal • Sand-Stone-Mocha • Tuscan



Tango<sup>™</sup> Project Block 4" x 12" x 6"



Above: Gray-Moss-Charcoal Tango® Project Block and Gray-Moss-Charcoal Stonewall® II Cap. Pavers are Dark Gray-Pewter-Charcoal Paseo I installed in a random runner pattern.



**Left:** Sand-Stone-Mocha Tango® Project Block with Sand-Stone-Mocha Stonewall® II Cap. Pavers are Sand-Copper-Stone Paseo I and II installed in a random ashlar pattern. **Above:** Gray-Moss-Charcoal Tango® Project Block and Gray-Moss-Charcoal Stonewall® II Cap. Pavers are natural Gray Paseo II installed in an open grid pattern.



# **PLANTER WALL**

The Angelus Planter Wall is a durable, easy-to-install unit that provides versatility as well as beauty. It is lightweight and easy to handle. No special tools are required. Its secure, interlocking design makes installation easy. Plus, Angelus Planter Walls enable you to build straight, curved or terraced walls to fit the contours of your yard. They're made of high-strength, low-absorption concrete to provide permanent, environmentally safe walls that are virtually maintenance free.

### Stocked Colors:

Fawn • Slate • Tuscan • Sand-Stone-Mocha • Gray



Angelus Planter Wall 12 Inch

Maximum wall height 2'



Angelus Planter Wall 16 Inch

16" x 6" x 10"

Maximum wall height 3'



Above: Tan 16" Planter Wall in a common bond pattern.



Left: Sand-Stone-Mocha 12" Planter Wall in a common bond pattern. Pavers are Sand-Copper-Stone Paseo I and II installed in an ashlar pattern.

Above: Charcoal 16" Planter Wall in a common bond pattern.

5/

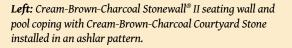


# STONEWALL® II

The appealing hues and tumbled, textured faces of Stonewall® II convey the appearance of an old-world wall. Seven individual wall stone shapes and three wall cap sizes comprise the Stonewall® II. These decorative wall stones and wall caps are ideal for free-standing walls, low retaining walls, barbecue enclosures, planters, steps, seating walls and more.

### Stocked Colors:

Cream-Brown-Charcoal • Gray-Moss-Charcoal • Sand-Stone-Mocha • Tuscan





12.5" W x 12.5" D x 3" H



5" - 7" W x 12.5" D x 3" H



9" - 10" W x 12.5" D x 3" H



12" W x 10.5" D x 6" H



9" W x 10.5" D x 6" H



6" W x 10.5" D x 6" H



9" - 10" W x 10.5" D x 6" H

10" - 12" W x 10.5" D x 6" H



4" - 6" W x 10.5" D x 6" H





14" - 16" W x 10.5" D x 6" H



WESTBLOCK SYSTEMS






**Above:** Sand-Stone-Mocha Stonewall® II.



**Above:** Sand-Stone-Mocha Stonewall® II firepit with Sand-Stone-Mocha Courtyard Stone pavers installed in an ashlar pattern.



**Above:** Sand-Stone-Mocha Stonewall® II planter wall. The pavers are Sand-Stone-Mocha Courtyard Stone with solid Mocha Holland and Sand-Stone-Mocha Holland border details.



**Above:** Sand-Stone-Mocha Stonewall<sup>®</sup> II.

60



# PAVING STONE COLORS For a list of stocked colors for each paver shape refer to previous pages.

# Shown in Antique Cobble I









stone in an ashlar pattern. Steps are Gray-Charcoal Bullnose.





Colors, blends and textures presented in this brochure are as accurate as possible. Color variation is inherent in concrete products and exact matches cannot be guaranteed. Photographic reproduction, printing techniques and actual viewing conditions can affect perception of color. Always view samples prior to installation.




# BLENDED Shown in Antique Cobble I CREAM - TERRACOTTA - BROWN GRAY - MOSS - CHARCOAL RED - BROWN - CHARCOAL TUSCAN



















TUSCAN

GRAY - MOSS - CHARCOAL





DISTRESSED BLENDED

CREAM - BROWN - CHARCOAL

DISTRESSED BLENDED

Shown in Slate Stone

Shown in Castle Cobble I & II



CREAM - TERRACOTTA - BROWN



TUSCAN

GRAY - MOSS - CHARCOAL





CREAM - TERRACOTTA - BROWN



TUSCAN





**BLENDED** 

BLENDED

Shown in Pavilion I & II







SAND - STONE - MOCHA



GRAY - MOSS - CHARCOAL

GRAY - MOSS - CHARCOAL













CREAM - BROWN - CHARCOAL





CHARCOAL



















CREAM - BROWN - CHARCOAL





GRAY - CHARCOAL









Shown in Heartland Paver

GRAY - CHARCOAL

BLENDED

Shown in Slaton™ Random





GRAY - MOSS - CHARCOAL





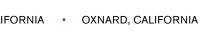
SAND - STONE - MOCHA













WWW.ANGELUSPAVINGSTONES.COM